

		100 1
Internal reference	Version	Creation date
Zeekr 7X SUV 2025 5d Electric EN	01	01/2025

Page 2 / 4

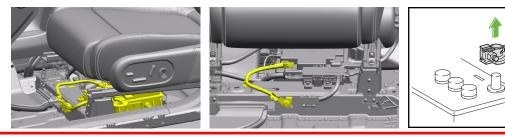


Zeekr 7x Type: 5dr SUV (2025 -)



Disconnect 12 Volt battery





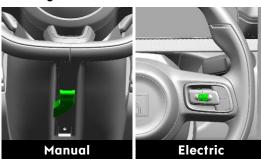
Safety instructions

Always assume the vehicle is powered, even if it is silent!

Make sure that the vehicle is immobilized and the propulsion system is deactivated; Never touch, cut, or open any orange high voltage power cable or high voltage component; In case of a collision with seat belt pretensioner activation / airbag deployment, the high voltage system will be disabled automatically. The restraint systems are still active. Wear appropriate PPE.

4. Access to the occupants

Steering wheel, tilt control



Seat adjustment



Glass types




A. Laminated glass

B. Tempered glass

01

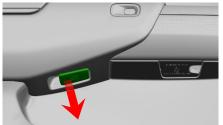
Opening side doors from outside with power





Opening side doors from inside

Opening side doors from inside without power



01/2025

3/4

5. Stored energy / liquids / gases / solids									
	Li-ion	800V							
	12V 🐼 🐼 🐼 🐼								
	*	HFC-1234yf 875 +/- 25 g							
	AIR	17 bar	$\Diamond \Diamond \diamond$						
When conventional coolant leaks (check reservoir) from the high voltage (HV) battery cooling system, HV-battery can become unstable with risk of thermal runaway. An increasing HV-battery temperature might be an indicator of thermal runaway. Wear appropriate PPE.									
		Internal reference	Version	Creation date	Page				

Zeekr_7X__SUV_2025_5d_Electric_EN

